KHSAA Basketball - Game Box Score

Iroquois Lady Raiders vs. Franklin Simpson Lady Wildcats

Date: 03/11/09 Time: 12 pm EST Site: Diddle Arena-Bowling Green, KY Attendance: N

| | | | Visitor | s: Franklin | Simps | on Lady | Wildcats | s | | | | | |
|----------------------|----------|--------|-------------|-------------|----------|-----------------|----------|------------|------|-------|--------|---------------|-------|
| Name | P FG | 3 Pt | FT | PTS | ORB | DRB | TR | PF | AST | TO | BS | \mathbf{ST} | MIN |
| Bianca Bryant | 0/0 | 0/0 | 0/0 | O | 0 | 1 | 1 | 2 | 0 | 1 | 0 | 0 | 9:17 |
| Tradesha Lunsford | 0/1 | 0/0 | 4/6 | 4 | 1 | 3 | 4 | 5 | 2 | 3 | 0 | O | 22:33 |
| Mary Clayton Kinslow | 0/0 | 0/0 | 0/0 | O | 0 | 0 | 0 | 0 | 0 | 0 | 0 | 0 | DNP |
| * Dominique Cook | 0/2 | 1/3 | 0/0 | 3 | 0 | 3 | 3 | 3 | 3 | 7 | 0 | 2 | 35:53 |
| Taisha Covington | 0/0 | 0/0 | 0/0 | O | 0 | 0 | 0 | 0 | 0 | 0 | 0 | 0 | DNP |
| * Drea Gooch | 0/2 | 3/5 | 0/2 | 9 | 1 | 2 | 3 | 2 | 0 | 4 | 0 | 0 | 33:44 |
| Kaitlyn Jernigan | 0/0 | 0/0 | 0/0 | 0 | 0 | 0 | 0 | 0 | 0 | 0 | 0 | 0 | 0:15 |
| * Deyonna Nolan | 0/0 | 0/0 | 0/0 | 0 | 0 | 1 | 1 | 1 | 0 | 1 | 0 | 1 | 7:34 |
| * Brittany Payne | 2/6 | 0/0 | 1/2 | 5 | 0 | 8 | 8 | 2 | 1 | 4 | 0 | 4 | 34:59 |
| Shanice Williams | 0/0 | 0/0 | 0/0 | 0 | 0 | 0 | 0 | 0 | 0 | O | 0 | O | DNP |
| Alexis Savage | 0/0 | 0/0 | 0/0 | 0 | 0 | 0 | 0 | 0 | 0 | 0 | 0 | 0 | DNP |
| * Chastity Gooch | 5/16 | 0/0 | 5/10 | 15 | 4 | 12 | 16 | 3 | 1 | 7 | 2 | 2 | 35:45 |
| Brianna Holland | 0/0 | 0/0 | 0/0 | 0 | 0 | 0 | 0 | 0 | 0 | 0 | 0 | 0 | DNP |
| Sabrina Gregory | 0/0 | 0/0 | 0/0 | O | 0 | 0 | 0 | 0 | 0 | 0 | O | 0 | DNP |
| Team | | | | | 0 | 1 | 1 | | | 1 | | | |
| Totals | 7/27 | 4/8 | 10/20 | 36 | 6 | 31 | 37 | 18 | 7 | 28 | 2 | 9 | 180 |
| 2 PT FG | 1st Half | 3/13 2 | 23.1% | 2nd Half | 2/10 | 20.0% | OT 2/4 | 4 50.0% | Game | 7/27 | 25.9% | | |
| 3 PT FG | 1st Half | | 25.0% | 2nd Half | 3/3 | 100% | | 1 0.00% | Game | 4/8 | 50.0% | | |
| Free Throws | 1st Half | | 56.7% | 2nd Half | | 47.1% | | 0 0.00% | Game | 10/20 | 50.0% | | |
| | | | | Home: Iroq | nois I s | dy Daid | ore | | | | | | |
| Name | P FG | 3 Pt | FT | PTS | ORB | iuy Kaiu DRB | TR | PF | AST | TO | BS | ST | MIN |
| Brittany Glasser | 0/0 | 0/0 | 0/0 | 0 | 0 | 0 | 0 | 0 | 0 | 0 | 0 | 0 | DNP |
| Myiasha Taylor | 0/0 | 0/0 | 0/0 | 0 | Ö | 0 | 0 | 0 | 0 | Ö | 0 | 0 | DNP |
| Aisia Kindle | 0/0 | 0/0 | 0/0 | Ö | Ö | 0 | 0 | 0 | Ö | Ö | 0 | 0 | DNP |
| * Asia Mathies | 4/11 | 0/1 | 0/1 | 8 | 4 | 1 | 5 | 1 | 2 | 7 | 1 | 3 | 35:37 |
| Meka Birdsong | 0/1 | 0/0 | 1/2 | 1 | Ö | 1 | 1 | 1 | 0 | ó | 0 | 0 | 4:44 |
| * Stafonia Taylor | 0/3 | 1/4 | 3/6 | 6 | 1 | 5 | 6 | 4 | 4 | 3 | 2 | 0 | 32:51 |
| * Adia Mathies | 3/11 | 0/4 | 3/4 | 9 | 3 | 6 | 9 | 4 | 1 | 5 | 1 | 3 | 34:31 |
| * Kayla Hickman | 1/4 | 4/5 | 2/3 | 16 | 1 | 2 | 3 | 0 | 1 | 2 | 0 | 0 | 32:44 |
| * Victoria Brown | 0/9 | 0/0 | 0/2 | 0 | 5 | 5 | 10 | 5 | 0 | 4 | 0 | 0 | 23:12 |
| Carmen Talbott | 0/0 | 0/0 | 2/2 | 2 | 0 | 1 | 10 | 2 | 1 | 0 | 0 | 2 | 16:21 |
| Danesha Scott | 0/0 | 0/0 | 0/0 | 0 | 0 | 0 | 0 | 0 | 0 | 0 | 0 | 0 | DNP |
| Jane Ford | 0/0 | 0/0 | 0/0 | 0 | 0 | 0 | 0 | 0 | 0 | 0 | 0 | 0 | DNP |
| Laquasha Jones | 0/0 | 0/0 | 0/0 | 0 | 0 | 0 | 0 | 0 | 0 | 0 | 0 | 0 | DNP |
| Team | 0/0 | 0/0 | 0/0 | Ü | 3 | 2 | 5 | Ü | O | O | O | Ü | DIVI |
| Totals | 8/39 | 5/15 | 11/20 |) 42 | 17 | 23 | 40 | 17 | 9 | 21 | 4 | 8 | 180 |
| 2 PT FG | 1st Half | | 7.4% | 2nd Half | | 14.3% | OT 2/2 | 100% | Game | 8/39 | 20.5% | | |
| 3 PT FG | 1st Half | | | 2nd Half | 3/5 | 60.0% | OT 0/0 | | Game | 5/15 | 33.3% | | |
| Free Throws | 1st Half | | | 2nd Half | | 62.5% | OT 6/10 | | Game | 11/20 | | | |
| | FCIM | P IROC | ` | | Т | SIMP | IROQ | | | FSIM | P IROO | | |
| Free Throw P | | 11 11 | 2 3Pt Po | oints | r | 12 | | ts/Possess | sion | 0.54 | | | |
| Pts off Turno | | 28 | | Chance Poir | nts | 5 | | ts off Ben | | 4 | 3 | | |
| Total Reboun | | 40 | | Rebounds | | 1 | | Dead Ball | | 5 | 2 | | |
| Off Rebound | | | | Rebound % | | 64.6 | | Total Rebo | | 48.1 | | | |
| 3Pt Efficiency | | | | | | 52 | | ts/Shot | | 0.80 | | | |
| Technical For | | | | | | | | | | | | | |

| Alfred Williams, Bob Hall, | Sheri | anne S | Shuey | | | | | | |
|--------------------------------|-------|--------|-------|-------|------|------|------|------|-------|
| | Qtr 1 | Qtr 2 | Qtr 3 | Qtr 4 | OT 1 | OT 2 | ОТ 3 | OT 4 | Total |
| Franklin Simpson Lady Wildcats | 6 | 5 | 3 | 18 | 4 | 0 | 0 | 0 | 36 |
| Iroquois Lady Raiders | 5 | 9 | 9 | 9 | 10 | 0 | 0 | 0 | 42 |

IROQ

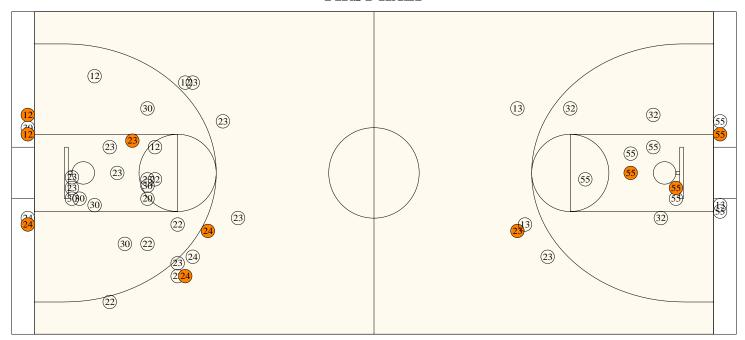
Officials

None

Largest Lead IROQ 23 FSIMP 14 (9 pts) **Lead Changes** 3 **Number of Ties** 3 **Comments:** None

DATE: 03/11/09 TIME: 12 pm EST SITE: Diddle Arena-Bowling Green, KY

FIRST HALF



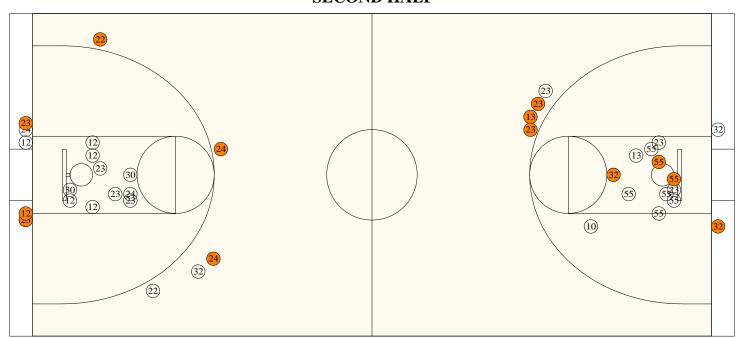
Iroquois

Shooting Pts Pts 2FG 4/23 (17.4%) Pts/Shot 0.41 3FG 2/10 (20.0%) 6 2nd Eff Pts 0 TFG 6/33 (18.2%) Pts off TO's 10 FT 0/2 (0.00%) 0 3Pt Eff +8.4Scoring Distribution: 2FG 57.1% 3FG 42.9% FT 0.0%

Franklin Simpson

Shooting Pts Pts 2FG 3/13 (23.1%) Pts/Shot 0.61 3FG 1/4 (25.0%) 3 2nd Eff Pts 2 TFG 4/17 (23.5%) 7 Pts off TO's FT 2/3 (66.7%) 3Pt Eff +9.6 Scoring Distribution: 2FG 54.5% 3FG 27.3% FT 18.2%

SECOND HALF



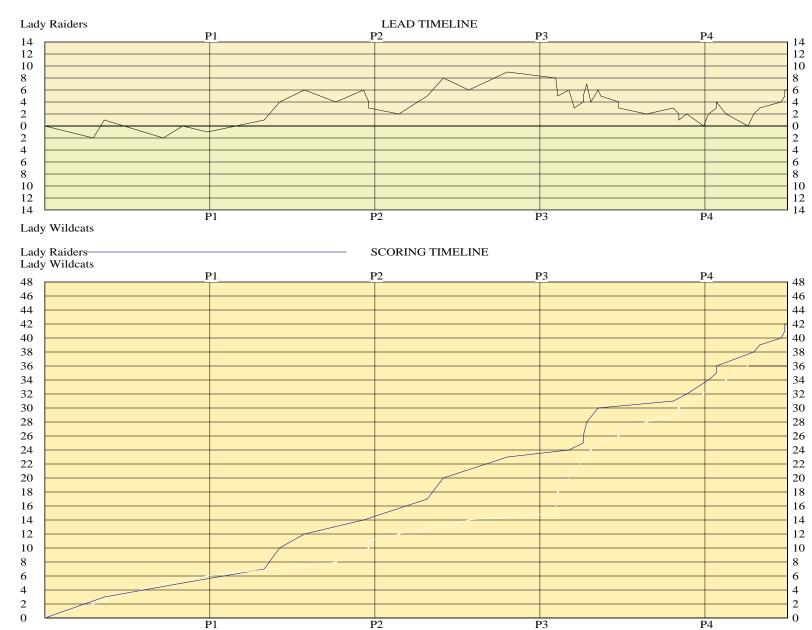
Iroquois

2FG 4/16 (25.0%) 8ts Pts/Shot 0.93 3FG 3/5 (60.0%) 2nd Eff Pts 0 TFG 7/21 (33.3%) Pts off TO's 18 FT 11/18 (61.1%) 11 3Pt Eff +43.3Scoring Distribution: 2FG 28.6% 3FG 32.1% FT 39.3%

Franklin Simpson

8ts Pts/Shot 0.96 2FG 4/14 (28.6%) 3FG 3/4 (75.0%) 2nd Eff Pts 3 TFG 7/18 (38.9%) Pts off TO's 13 FT 8/17 (47.1%) 8 3Pt Eff +56.0Scoring Distribution: 2FG 32.0% 3FG 36.0% FT 32.0%

KHSAA Basketball - Scoring Timeline Report Iroquois Lady Raiders vs. Franklin Simpson Lady Wildcats DATE: 03/11/09 TIME: 12 pm EST SITE: Diddle Arena-Bowling Green, KY



Largest Lead IROQ 23 FSIMP 14 (9 pts) Lead Changes 3 Number of Ties 3

| Name | Action | Action | Score 0-2 | Cl 1 | ock 5:30 | | Name C Gooch | Action Putback Made | Action |
|-------------|--------------------------|-----------------------|--------------|---------|-------------|---------|-----------------|------------------------|----------------------|
| K Hickman | 3Pt Made | S Taylor Assist | 3-2 | 1 | | +1 (L2) | | r utback wrade | |
| KTHCKIIIaii | 31 t Made | 5 Taylor Assist | 3-2 3-5 | 1 | | | D Gooch | 3Pt Made | T Lunsford Assist |
| A Mathies | FG Made | | 5-5 | 1 | | (T1) | D Gooch | 31 t Made | 1 Euristora 7 issist |
| 71 Watines | 1 G Made | | 5-6 | 1 | 0:07 | | T Lunsford | FT Made | |
| | | End of Period Sumi | mary La | dv Ra | iders 5 | Lady V | Vildcats 6 | | |
| Largest Lo | ead: Lady Raiders 0 Lad | | | | | | | Lead Changes: | 3 Ties: 1 |
| Lead in Per | riod: Lady Raiders 0 Lac | dy Wildcats 2 (2 pts) | | | | | Lead | Changes: 2 Ties | |
| | 4 for 5 oppo pts | | | | rnovers | - | | 6 for 5 oppo | |
| | 3 for 0 pts | | | | Chance | | | 2 for 2 p | |
| | 2/15 for 13.3 % | | | | d Goal | | | 2/10 for 20. | |
| | 0/0 for 0.00 % | | | Free | Throw | VS | | 1/2 for 50.0 | 0 % |
| K Hickman | Layup Made | A Mathies Assist | 7-6 | 2 | 5:22 | +1 (L4) |) | | |
| K Hickman | 3Pt Made | S Taylor Assist | 10-6 | 2 | 4:37 | +4 | | | |
| A Mathies | Layup Made | | 12-6 | 2 | 3:25 | +6 | | | |
| | | | 12-8 | 2 | 1:53 | +4 | C Gooch | FG Made | D Cook Assist |
| A Mathies | Layup Made | A Mathies Assist | 14-8 | 2 | 0:33 | +6 | | | |
| | | | 14-10 | 2 | 0:18 | | C Gooch | Layup Made | B Payne Assist |
| | | | 14-11 | 2 | 0:18 | +3 | C Gooch | FT Made | |
| | | End of Period Summ | arv Lad | v Raio | ders 14 | Lady V | Vildcats 11 | | |
| Largest Le | ad: Lady Raiders 12 Lad | | • | | | | | Lead Changes: | 4 Ties: 1 |
| | riod: Lady Raiders 12 La | | | | | | Lead | Changes: 0 Ties | |
| | 3 for 2 oppo pts | | | Tur | rnovers | S | | 8 for 5 oppo | o pts |
| | 6 for 0 pts | | | 2nd | Chance | es | | 0 for 0 p | ts |
| | 4/18 for 22.2 % | | | Field | d Goal | S | | 2/7 for 28.0 | 6 % |
| | 0/2 for 0.00 % | | | Free | Throw | vs | | 1/1 for 100 |) % |
| V Brown | Personal Foul | | 14-12 | 3 | 6:50 | +2 | C Gooch | FT Made | |
| K Hickman | 3Pt Made | S Taylor Assist | 17-12 | 3 | 5:28 | +5 | | | |
| S Taylor | 3Pt Made | C Talbott Assist | 20-12 | 3 | 4:41 | +8 | | | |
| - | | | 20-14 | 3 | 3:27 | +6 | B Payne | Layup Made | C Gooch Assist |
| K Hickman | 3Pt Made | A Mathies Assist | 23-14 | 3 | 1:35 | +9 | | | |
| | | End of Period Summ | arv Lad | v Raio | ders 23 | Lady V | Vildcats 14 | | |
| Largest Lea | ad: Lady Raiders 23 Lad | | 3 | | | | | Lead Changes: | 4 Ties: 1 |
| | iod: Lady Raiders 23 Lac | | | | | | Lead | Changes: 0 Ties | s: 0 (this period) |
| | 4 for 2 oppo pts | | | Tur | rnovers | 5 | | 8 for 9 opp | |
| | 3 for 0 pts | | | | Chance | | | 0 for 0 p | |
| | 3/12 for 25.0 % | | | | d Goal | | | 1/4 for 25.0 | |
| | 0/0 for 0.00 % | | | Free | Throw | vs | | 1/4 for 25.0 | |
| | | | 23-15 | 4 | 7:14 | +8 | T Lunsford | FT Made | |
| | | | 23-18 | 4 | 7:08 | | D Cook | 3Pt Made | T Lunsford Assist |
| A Mathies | FT Made | | 24-18 | 4 | 6:36 | | | | |
| | _ 1 1.1000 | | 24-21 | 4 | 6:20 | | D Gooch | 3Pt Made | D Cook Assist |
| S Taylor | FT Made | | 25-21 | 4 | 5:54 | | | 51 1 1.1440 | |
| S Taylor | ET Mode | | 26 21 | 4 | 5.51 | | | | |

26-21

28-21

4

5:54 +5

5:44 +7

S Taylor

A Mathies

FT Made

Layup Made

| Name | Action | Action | Score | C | lock | Diff | Name | Action | Action |
|------------|--|--------------------------|--------|-------|-------------------|--------|------------|--|--------------------------|
| | | | 28-24 | 4 | 5:32 | +4 | D Gooch | 3Pt Made | D Cook Assist |
| A Mathies | Layup Made | | 30-24 | 4 | 5:11 | +6 | | | |
| | | | 30-25 | 4 | 5:03 | +5 | C Gooch | FT Made | |
| A Mathies | Personal Foul | | 30-26 | 4 | 4:11 | +4 | T Lunsford | FT Made | |
| | | | 30-27 | 4 | 4:11 | +3 | T Lunsford | FT Made | |
| | | | 30-28 | 4 | 2:50 | +2 | B Payne | FT Made | |
| K Hickman | FT Made | | 31-28 | 4 | 1:32 | +3 | | | |
| | | | 31-29 | 4 | 1:16 | | C Gooch | FT Made | |
| | | | 31-30 | 4 | 1:16 | | C Gooch | FT Made | |
| M Birdsong | FT Made | | 32-30 | 4 | 0:53 | | | | |
| | | | 32-32 | 4 | 0:04 | (T2) | C Gooch | FG Made | |
| | | End of Period Summary | Lady R | aider | s 32 La | ady Wi | ldcats 32 | | |
| | ead: Lady Raiders 23 L riod: Lady Raiders 23 I 9 for 9 oppo p 5 for 0 pts | Lady Wildcats 14 (9 pts) | | | novers Chances | | | Lead Changes: 4 Changes: 0 Ties 3 for 4 oppo 3 for 1 pt | s: 1 (this period) o pts |
| I | 2/7 for 28.6 % | ' 0 | | | d Goals | | | 4/9 for 44.4 | |
| | 5/8 for 62.5 % | | | | Throws | | | 7/13 for 53. | |
| A Mathies | Layup Made | S Taylor Assist | 34-32 | 5 | 3:50 | +2 | | | |
| A Mathies | FT Made | | 35-32 | 5 | 3:27 | +3 | | | |
| A Mathies | FT Made | | 36-32 | 5 | 3:27 | +4 | | | |
| | | | 36-34 | 5 | 2:59 | +2 | B Payne | FG Made | |
| | | | 36-36 | 5 | 1:55 | (T3) | C Gooch | Putback Mad | e |
| A Mathies | Layup Made | K Hickman Assist | 38-36 | 5 | 1:38 | +2 | | | |
| S Taylor | FT Made | | 39-36 | 5 | 1:21 | +3 | | | |
| K Hickman | FT Made | | 40-36 | 5 | 0:19 | +4 | | | |
| C Talbott | FT Made | | 41-36 | 5 | 0:08 | +5 | | | |
| C Talbott | FT Made | | 42-36 | 5 | 0:08 | +6 | | | |
| | | End of Period Summary | Lady R | aider | s 42 La | adv Wi | ldcats 36 | | |
| Largest Le | ead: Lady Raiders 23 L | | • | | | • | | Lead Changes: 4 | 4 Ties: 3 |
| | | Lady Wildcats 36 (6 pts) | | | | | | | s: 1 (this period) |
| | 1 for 2 oppo p | | | Tur | novers | | | 3 for 5 oppo | |
| | 0 for 0 pts | | | 2nd (| Chances | | | 1 for 2 pt | |
| | 2/2 for 100 % | , | | Field | d Coals | | | 2/5 for 40 (| |

2/2 for 100 %

6/10 for 60.0 %

Field Goals

Free Throws

2/5 for 40.0 % 0/0 for 0.00 %

OFFICIAL BASKETBALL BOX SCORE

03/11/09 12 pm EST

Diddle Arena Bowling Green.

DNP
DNP
35:37
4:44
34:31
32:51
32:44
23:12
16:21
DNP
DNP

180

| ranklii | n Simpson Lady Wildcats vs Iroquo | ois Lad | y Raidei | rs | | Fi | nal Box | Score | | | | | | Bow | ling Gre | een, KY | | |
|---------|---|---------|--|-----|------|------|---------|--|---------|-----|----|----|--|-----|----------|---------|-----|-------|
| No. | Fuonklin Simngon I ody Wildoota | | ıl FG | 3-р | oint | Free | throw | I | Rebound | ls | F | ТР | | A | то | BLK | STL | MIN |
| NO. | Franklin Simpson Lady Wildcats | FG | FGA | FG | FGA | FT | FTA | Off | Def | Tot | r | ır | | A | 10 | BLK | SIL | MIIN |
| 3 | Bianca Bryant | 0 | 0 | 0 | 0 | 0 | 0 | 0 | 1 | 1 | 2 | 0 | | 0 | 1 | 0 | 0 | 9:17 |
| 10 | Tradesha Lunsford | 0 | 1 | 0 | 0 | 4 | 6 | 1 | 3 | 4 | 5 | 4 | | 2 | 3 | 0 | 0 | 22:33 |
| 11 | Mary Clayton Kinslow | 0 | 0 | 0 | 0 | 0 | 0 | 0 | 0 | 0 | 0 | 0 | | 0 | 0 | 0 | 0 | DNP |
| 13 | Dominique Cook | 1 | 5 | 1 | 3 | 0 | 0 | 0 | 3 | 3 | 3 | 3 | | 3 | 7 | 0 | 2 | 35:53 |
| 21 | Taisha Covington | 0 | 0 | 0 | 0 | 0 | 0 | 0 | 0 | 0 | 0 | 0 | | 0 | 0 | 0 | 0 | DNP |
| 55 | Chastity Gooch | 5 | 16 | 0 | 0 | 5 | 10 | 4 | 12 | 16 | 3 | 15 | | 1 | 7 | 2 | 2 | 35:45 |
| 32 | Brittany Payne | 2 | 6 | 0 | 0 | 1 | 2 | 0 | 8 | 8 | 2 | 5 | | 1 | 4 | 0 | 4 | 34:59 |
| 23 | Drea Gooch | 3 | 7 | 3 | 5 | 0 | 2 | 1 | 2 | 3 | 2 | 9 | | 0 | 4 | 0 | 0 | 33:44 |
| 31 | Deyonna Nolan | 0 | 0 | 0 | 0 | 0 | 0 | 0 | 1 | 1 | 1 | 0 | | 0 | 1 | 0 | 1 | 7:34 |
| 30 | Kaitlyn Jernigan | 0 | 0 | 0 | 0 | 0 | 0 | 0 | 0 | 0 | 0 | 0 | | 0 | 0 | 0 | 0 | 0:15 |
| 42 | Shanice Williams | 0 | 0 | 0 | 0 | 0 | 0 | 0 | 0 | 0 | 0 | 0 | | 0 | 0 | 0 | 0 | DNP |
| 44 | Alexis Savage | 0 | 0 | 0 | 0 | 0 | 0 | 0 | 0 | 0 | 0 | 0 | | 0 | 0 | 0 | 0 | DNP |
| 33 | Brianna Holland | 0 | 0 | 0 | 0 | 0 | 0 | 0 | 0 | 0 | 0 | 0 | | 0 | 0 | 0 | 0 | DNP |
| 15 | Sabrina Gregory | 0 | 0 | 0 | 0 | 0 | 0 | 0 | 0 | 0 | 0 | 0 | | 0 | 0 | 0 | 0 | DNP |
| | Team (Included in Totals) | | | | | | | 0 | 1 | 1 | | | | | 1 | | | |
| | Totals | 11 | 35 | 4 | 8 | 10 | 20 | 6 | 31 | 37 | 18 | 36 | | 7 | 28 | 2 | 9 | 180 |
| | Total FG%:1st 3Pt FG%: 1st FT%: 1st | 0%) | 2nd half 3 - 3 (100%) OT 0 - 1 (0.00%) G | | | | | Game 11 - 35 (31.4%) Deadball Game 4 - 8 (50.0%) rebounds Game 10 - 20 (50.0%) 5 | | | | | | | | | | |

| | FT%: 1s | st half 2 | - 3 (66. | 7%) | 2nd half | f 8 - 17 | (47.1% |) OT | 0 - 0 (0. | 00%) | Game | 10 - 20 | (50.0%) | 5 | | | |
|-----|---------------------------|-----------|----------|-----|----------|----------|--------|------|-----------|------|------------|---------|---------|---|----|-------|-----|
| NT- | I | Tota | al FG | 3-p | oint | Free | throw | I | Rebound | ls | F | TP | | | то | DI IZ | CTT |
| No. | Iroquois Lady Raiders | FG | FGA | FG | FGA | FT | FTA | Off | Def | Tot |] F | IP | | A | ТО | BLK | STL |
| 5 | Brittany Glasser | О | 0 | 0 | 0 | 0 | 0 | 0 | 0 | 0 | 0 | 0 | | 0 | 0 | 0 | 0 |
| 10 | Myiasha Taylor | 0 | 0 | 0 | 0 | 0 | 0 | 0 | 0 | 0 | 0 | 0 | | 0 | 0 | 0 | 0 |
| 11 | Aisia Kindle | 0 | 0 | 0 | 0 | 0 | 0 | 0 | 0 | 0 | 0 | 0 | | 0 | 0 | 0 | 0 |
| 12 | Asia Mathies | 4 | 12 | 0 | 1 | 0 | 1 | 4 | 1 | 5 | 1 | 8 | | 2 | 7 | 1 | 3 |
| 20 | Meka Birdsong | 0 | 1 | 0 | 0 | 1 | 2 | 0 | 1 | 1 | 1 | 1 | | 0 | 0 | 0 | 0 |
| 23 | Adia Mathies | 3 | 15 | 0 | 4 | 3 | 4 | 3 | 6 | 9 | 4 | 9 | | 1 | 5 | 1 | 3 |
| 22 | Stafonia Taylor | 1 | 7 | 1 | 4 | 3 | 6 | 1 | 5 | 6 | 4 | 6 | | 4 | 3 | 2 | 0 |
| 24 | Kayla Hickman | 5 | 9 | 4 | 5 | 2 | 3 | 1 | 2 | 3 | 0 | 16 | | 1 | 2 | 0 | 0 |
| 30 | Victoria Brown | 0 | 9 | 0 | 0 | 0 | 2 | 5 | 5 | 10 | 5 | 0 | | 0 | 4 | 0 | 0 |
| 32 | Carmen Talbott | 0 | 1 | 0 | 1 | 2 | 2 | 0 | 1 | 1 | 2 | 2 | | 1 | 0 | 0 | 2 |
| 33 | Danesha Scott | 0 | 0 | 0 | 0 | 0 | 0 | 0 | 0 | 0 | 0 | 0 | | 0 | 0 | 0 | 0 |
| 50 | Jane Ford | 0 | 0 | 0 | 0 | 0 | 0 | 0 | 0 | 0 | 0 | 0 | | 0 | 0 | 0 | 0 |
| 55 | Laquasha Jones | 0 | 0 | 0 | 0 | 0 | 0 | 0 | 0 | 0 | 0 | 0 | | 0 | 0 | 0 | 0 |
| | Team (Included in Totals) | | | | | | | 3 | 2 | 5 | | | | | 0 | | |
| | Totals | 13 | 54 | 5 | 15 | 11 | 20 | 17 | 23 | 40 | 17 | 42 | | 9 | 21 | 4 | 8 |

Total FG%: Ist half 6 - 33 (18.2%) 2nd half 5 - 19 (26.3%) OT 2 - 2 (100%) Game 13 - 54 (24.1%) Deadball 3Pt FG%: 1st half 2 - 10 (20.0%) 2nd half 3 - 5 (60.0%) OT 0 - 0 (0.00%) Game 5 - 15 (33.3%) rebounds FT%: 1st half 0 - 2 (0.00%) 2nd half 5 - 8 (62.5%) OT 6 - 10 (60.0%) Game 11 - 20 (55.0%) 2

Technical Fouls: None
Attendance: N
Officials: Alfred Williams, Bob Hall, Sherianne Shuey

| Score by Period | 1st | 2nd | 3rd | 4th | OT | Final | Record | Overall | Conf |
|-------------------------------|-----|-----|-----|-----|----|-------|---------------|---------|------|
| Franklin Simpson Lady Wildcat | s 6 | 5 | 3 | 18 | 4 | 36 | Lady Wildcats | | |
| Iroquois Lady Raiders | 5 | 9 | 9 | 9 | 10 | 42 | Lady Raiders | | |

| L | ady Raiders | Lady Wildca | ts L: | ady Raiders | s Lady Wildca | ts | Lady Raiders l | Lady Wildcats |
|----------------------|-------------|-------------|----------------------|-------------|---------------|-------------------|----------------|---------------|
| Points off Turnovers | 28 | 20 | Second Effort Points | 0 | 5 | Bench Points | 3 | 4 |
| Points in the Paint | 14 | 14 | 3 Point Points | 15 | 12 | Free Throw Points | s 11 | 10 |
| 3pt Efficiency | +19.7 | +32.7 | Points/Shot | 0.66 | 0.80 | Defensive Stops | 51 | 52 |
| Largest Lead | 23 | 14 | (9 pts) Lead Changes | 3 | | Number of Ties | 3 | |

Game comments: None